

eHydroCOM

Electric Stepless Capacity Control System

Achieve precise and fast process control while saving energy



Solve stepless control tasks precise and fast

Many reciprocating compressors need to deliver less than their rated capacity, and this typically requires excess compressed gas to be returned to the suction side via a recycle valve. When this happens, the energy used to compress this recycled gas is wasted.

HOERBIGER's eHydroCOM is an all-electric stepless volume control system available today for reciprocating compressors. The fully standardized, 100% oil-free system is the ideal way to achieve and maintain stable capacity control of dynamic processes.

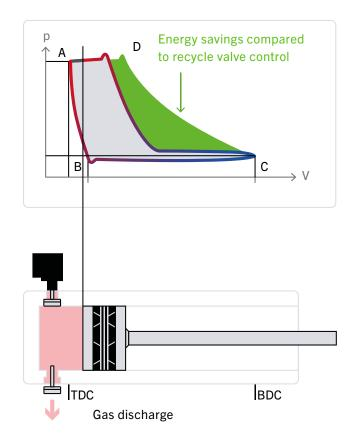
Precise capacity control

eHydroCOM continuously adjusts the compressor's delivery rate to match the amount required by the downstream process. Precise control of the suction valves eliminates the need for a bypass valve. This not only saves energy and reduces CO2 emissions, but also improves your process controls at the same time.

One system – many possibilities

Conventional capacity control systems waste energy because they either require gas to be compressed unnecessarily (bypass valves) or cannot accurately match the required flow rate (stepwise capacity control, which is also time-consuming to adjust).

eHydroCOM, in contrast, offers a wide and stepless control range, from below 10% (depending on the application) up to 100%. Delivery rate can be adjusted continuously and automatically, with no time lag. Together with the wide turndown, this means you can operate your compressors more flexibly, cover your needs with a smaller fleet, react quickly and avoid overcapacity issues.



The best solution for your challenges

Standardized and ready for use immediately

The patented eHydroCOM actuator is a smart device that combines a range of electronic and electric drive technologies to increase the reliability, efficiency and lifetime of your compressor. With no hydraulic oil to leak, and a design that is almost wear-free in operation, eHydroCOM reduces potential points of failure and keeps downtime to a minimum.

Failure prevention through real-time monitoring of the actuator

Digital networking capabilities allow you to monitor your actuator in real time and thus detect failures early — or even avoid them altogether. And, thanks to our remote maintenance system, any problems that do arise can be quickly assessed by HOERBIGER experts if necessary. If spare parts are required, HOERBIGER always has semi-finished products ready, reducing or eliminating the need for you to carry spares.

Reduced operating costs with eHydroCOM

Taking advantage of plug-and-play connections, eHydroCOM XD — our most powerful and compact system for extreme duties — can be easily retrofitted to your existing compressors with minimal downtime. The self-calibration feature means that even untrained personnel with less experience can install and commission eHydroCOM. In line with the motto "one size fits all", it's easy to replace the actuators. For you this means less inventory and less downtime. Your compressor is ready for use again immediately after maintenance.

44


With eHydroCOM, our employees — even those without years of operating experience — are able to start and stop the compressors. Thanks to the significantly more robust controls, pressure fluctuations in the hydrogen systems are almost imperceptible, and so we avoid unplanned downtime. The support through remote maintenance works perfectly.

Benefits at a glance

Feature	Advantage	Benefit
Reverse flow control: The delivery rate of the compressor adjusts continuously to process requirements	No need for energy-wasting bypass valves	Saves energy and CO2 emissions costs, while improving process control
Reverse flow control: Wider control range, and ability to assign new duties to individual compressors	Flexibility in the compressor fleet and increased versatility	Smaller fleet footprint, fast response to changes, and prevent overcapacity issues
100% oil-free and all-electric operating principle	Less maintenance	Better economics (ROI): Lower lifetime costs and sustainable production over a long service life
Automatic wear compensation while compressor runs	Almost wear-free operation	Improved reliability, fewer compressor downtime and less waste due to fewer spare parts replacements (reduced OPEX)
Standardized system: "One size fits all"	Easy device exchange and use of existing spare parts	Reduced energy losses and minimal emissions, you can quickly return to normal operations
	HOERBIGER always keeps semi-finished products ready	Just-in-time order system cuts inventory costs and warehouse requirements
Connectivity	Access to digital data	Failure avoidance through real-time monitoring of the actuator
Remote support	Fast customer service and lower travel costs through remote troubleshooting	Minimizes energy use and reduces air pollution



eHydroCOM



Actuator

Microprocessors control the electromagnetic application of the opening force to the unloader with precise timing.

Unloader

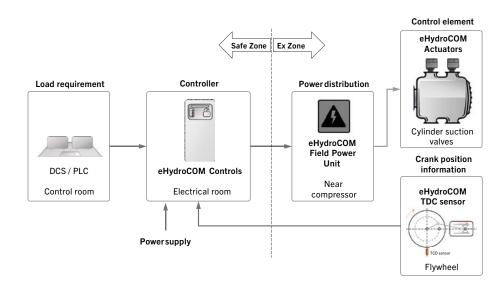
The unloader transmits the opening force from the actuator to the valve so that it does not close until the desired compression volume is reached.

Suction Valve

HOERBIGER ring or plate type suction valve with nonmetallic sealing elements ensures long lifetime and best efficiency.

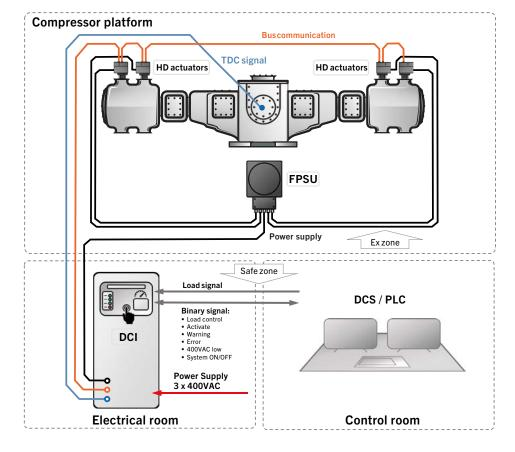
5

- Actuator
- Field Power Supply Unit (FPSU)
- Control room (DCS / PLC)
- Bus and power cables
- Top Dead Center sensor (TDC)



Actuator layout Application limits Up to 2.5kN unloading foce, 800rpm, 70bara suction pressure Application range Majority of applications IP Actuator: IP65 FPSU: IP65 Actuator height / weight 267mm / 20.5kg (NACE 23.5kg) EX-certificates* ATEX Zone 1 IIC Power supply Actuator: 60VDC FPSU input: 3 x 400VAC Electrical connections Terminals <400rpm: 32,000 operating hours 400 to 800rpm: 24,000 operating hours 5tandardization Same actuator for all stages / compressors Automatic clearance compensation Yes	ss Capacity Control System gle Stack Actuator	eHydroCOM HD Feature
Application limits 70bara suction pressure Application range Majority of applications IP Actuator: IP65 FPSU: IP65 Actuator height / weight 267mm / 20.5kg (NACE 23.5kg) EX-certificates* ATEX Zone 1 IIC Power supply Actuator: 60VDC FPSU input: 3 x 400VAC Electrical connections Terminals Maintenance intervals 400 to 800rpm: 24,000 operating hours 400 to 800rpm: 24,000 operating hours Standardization Same actuator for all stages / compressors	coil stack	Actuator layout
IP Actuator: IP65 FPSU: IP65 Actuator height / weight 267mm / 20.5kg (NACE 23.5kg) EX-certificates* ATEX Zone 1 IIC Power supply Actuator: 60VDC FPSU input: 3 x 400VAC Electrical connections Terminals Maintenance intervals <400rpm: 32,000 operating hours 400 to 800rpm: 24,000 operating hours Standardization Same actuator for all stages / compressors		Application limits
IP FPSU: IP65 Actuator height / weight 267mm / 20.5kg (NACE 23.5kg) EX-certificates* ATEX Zone 1 IIC Power supply Actuator: 60VDC FPSU input: 3 x 400VAC Electrical connections Terminals Maintenance intervals <400rpm: 32,000 operating hours 400 to 800rpm: 24,000 operating hours Standardization Same actuator for all stages / compressors	ications	Application range
EX-certificates* ATEX Zone 1 IIC Actuator: 60VDC FPSU input: 3 x 400VAC Electrical connections Terminals Aintenance intervals Standardization ACTUATOR 1 IIC Actuator: 60VDC FPSU input: 3 x 400VAC Terminals <400rpm: 32,000 operating hours 400 to 800rpm: 24,000 operating hours Standardization Same actuator for all stages / compressors		IP
Power supply Actuator: 60VDC FPSU input: 3 x 400VAC Electrical connections Terminals <400rpm: 32,000 operating hours 400 to 800rpm: 24,000 operating hours Standardization Same actuator for all stages / compressors	g (NACE 23.5kg)	Actuator height / weight
Power supply FPSU input: 3 x 400VAC Electrical connections Terminals <400rpm: 32,000 operating hours 400 to 800rpm: 24,000 operating hours Standardization Same actuator for all stages / compressors	,	EX-certificates*
Maintenance intervals <400rpm: 32,000 operating hours 400 to 800rpm: 24,000 operating hours Standardization Same actuator for all stages / compressors	-	Power supply
Maintenance intervals 400 to 800rpm: 24,000 operating hours Standardization Same actuator for all stages / compressors		Electrical connections
		Maintenance intervals
Automatic clearance compensation Yes	for all stages / compressors	Standardization
		Automatic clearance compensation
Automatic wear compensation while compressor runs Yes		
Separate enclosure required for FPSU / ePU No		Separate enclosure required for FPSU / ePU

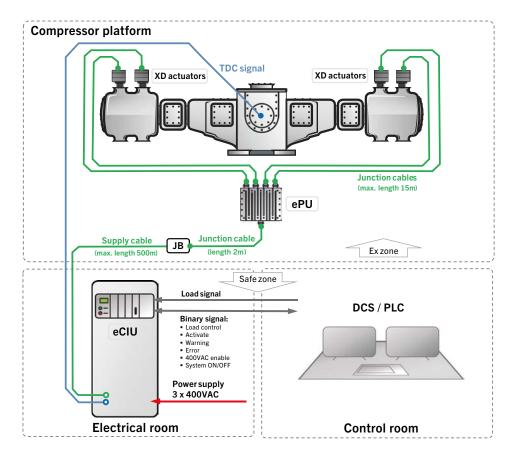
 $^{^{\}star}\,Status\,correct\,at\,the\,time\,of\,printing.\,Further\,approvals\,may\,already\,be\,available.\,Please\,contact\,us\,for\,details.$



- FPSU: Field Power Supply Unit
- DCI: Digital Compressor Interface
- TDC: Top Dead Center

eHydroCOM XD **Electric Stepless Capacity Control System Feature** Xtreme Duty Double Stack Actuator **Actuator layout** Dual magnetic coil stack Up to 6.5kN unloading foce, 1,200rpm, **Application limits** 160bara suction pressure All HydroCOM applications incl. dia 17mm Application range high force Actuator: IP65 ΙP ePU: IP67 Actuator height / weight 232mm / 20.0kg (NACE 23.0kg) EX-certificates* ATEX / IECx Zone 1 IIC, CSA C1/D2, TIIS, CCC Actuator: 560VDC Power supply ePU input: 3 x 400VAC **Electrical connections** Ex-connector <400rpm: 32,000 operating hours 400 to 800rpm: 24,000 operating hours Maintenance intervals 800 to 1,200rpm: 16,000 operating hours Standardization Same actuator for all stages / compressors Automatic clearance compensation Yes Automatic wear compensation while Yes compressor runs Separate enclosure required for FPSU / ePU No

- ePU: eHydroCOM Power Unit
- eCIU: Compressor Interface Unit
- TDC: Top Dead Center
- JB: Junction Box



^{*} Status correct at the time of printing. Further approvals may already be available. Please contact us for details.



Learn more by visiting www.hoerbiger.com/ehydrocom today!



Contact us via email c-globalmarketing.com@hoerbiger.com

HOERBIGER is active throughout the world in the energy sector, the process industry, the automotive industry, the mechanical engineering sector, in safety engineering, and in the electrical industry. In 2022, its 5,726 employees achieved sales of 1.267 billion euros in 124 locations across 44 countries. Our products and services are used in reciprocating compressors, gas flow control units, vehicle drives, rotating unions, explosion protection, gas-powered engines, and in automobile hydraulics.

